Wai Care invertebrate field guide

Wai Care Invertebrate Monitoring Protocol (WIMP)



Habitat identification

Factors influencing habitat quality include watercourse type, catchment land use, bed composition, shade, current speed, microhabitat and bank stability, both at a site and upstream.

Use the habitat information below to identify the general habitat factors of your sampling site.

Watercourse type

Is it a flowing stream, pond/wetland, or does it have tidal influence? Each watercourse type will have its own characteristic invertebrate community.

Stream





Description A freshwater flowing waterway.

Includes

- Perennial streams (flow all year)
- Ephemeral streams (periodically dry)
- e.g. small tributaries, streams, rivers.

Pond/wetland





Description Still or barely flowing water.

Includes

Natural or constructed swamps, bogs, marshes, lakes, ponds and stormwater ponds.

Estuarine





Description

Tidal – mix of fresh and salty water. Often with a muddy band, covered at high tide and exposed at low tide. May have small mud crab holes.

Mangroves, tidal creeks or rivers.

Includes

Catchment land use

What is the predominant land use in the catchment? Is the area upstream of your site mostly bush, pasture or urban? Several different land uses may be present in one catchment, so make a decision about which is the dominant land use in relation to your site.

Bush



Description

Stream is cool and shaded by trees and other vegetation. Has woody debris and leaves in the water.

Includes

Native bush, exotic forestry and any natural landuse where the vegetation has remained intact.

Pasture



Description

Few trees, mainly grassland and may have stock damage around stream banks. Has little woody debris and leaves.

Includes

Farming and grassed parkland.

Urban



Description Lots of impermeable surfaces such as roads, pavements, roofs and buildings.

Includes

Industrial (factories etc.), commercial (shops etc.) and residential (houses).

Substrate

What is the bottom of the stream mostly like for your site and immediately upstream? It is likely that there will be more than one type, so concentrate on the main type.

Muddy



Description

Stream channel has soft or compacted muddy substrate. May have woody debris.

Includes

Many of Auckland's lowland streams

Weedy



Description

Stream may have a range of inorganic substrate, but channel has many aquatic plants e.g. oxygen weed, or emergent plants e.g. reeds.

Includes

Many slow flowing and unshaded streams.

Sandy



Description Stream channel is largely sand, has little stability and often little food.

Includes Many estuarine streams.

Gravelly



Description The stream bed is mainly small stones (1–5cm), which may be less stable than larger stones.

Stony



Description

Stony streams usually have a range of bed particle sizes, including gravel, cobbles and larger boulders.

Includes

Many fast flowing streams and bedrock streams. Bedrock streams are not preferred sampling sites because of the difficulty of collecting fine material.

Concrete



Description Stream is lined with concrete. Minimal habitat – may support algae or moss, or a thin layer of mud over the concrete.

Includes Urban streams designed for rapid drainage.

Microhabitat

This is the part of your site where you collect invertebrates. This should be the optimal (or best) habitat for your stream reach. Stones, woody debris, macrophytes and root systems are the most productive microhabitats (in that order). Mud scrapes and open water are less productive, and should only be targeted for sampling if none of the other habitats are present.

Stones



Description

Many aquatic invertebrates live underneath stones in an area of fast flowing water. May have thin layers of algae. To sample, turn stones over and wash debris into the net.

Root systems



Description

Tree roots growing into the stream channel (common with willows and poplars). To sample, jab and scoop the net up through the root mats.

Woody debris



Description

Woody material in the stream. Important in streams with soft substrates. To sample, brush and wash debris into the net.

Mud scrape



Description Watercourse mainly dried up. To sample, take a scraping of mud where wettest.

Macrophytes (large aquatic plants)



Description

Main stream habitat is aquatic plants. To sample, jab and sweep the net though the vegetation.

Open water



Description Has little instream cover (includes ponds). To sample, sweep the net through the open water.

Shade

How much shade does the site have? Shade is provided mainly by overhanging plants. The amount of shade at a site affects factors such as water temperature, which in turn will affect the amount of oxygen held in the water. This will influence the invertebrate species able to live in the area. Choose the site category that best describes the general area you are sampling in.

Shaded site



Description

Site mostly shaded at all times of the day. Trees upstream also shade stream.

Includes Native bush streams.

Some trees/some shade



Description

Some trees at site and upstream, but not completely shaded. Stream may be in a deep channel with banks providing shade, with or without trees.

Includes

Newly re-planted sites, but the trees are not yet tall enough to provide complete shade.

Unshaded site



Description Few or no trees at sampling site, upstream or in the catchment.

Includes Pasture streams with no riparian vegetation.

Current

How is the water moving? Is it fast, or slow and stagnant? Is there a series of pools and riffles, or is the current flowing at the same rate for the whole reach of your site? Many streams have a variety of currents, so look for the fastest zone. The most productive streams tend to have a variety of flows.

Fast



Description Water has fast current. **Includes** Riffles, pools and runs.

Slow



Description

Water flows at a moderate to slow pace and has little variation along the stream reach.

Includes

Slow flowing and run habitats in flat countryside.

Stagnant



Description Very little or no flow. **Includes** Pools or ponds with little or no inflow or outflow.

Bank stability

How stable is the stream bank? When banks are unstable and erosion prone, more sediment enters the water, reducing its clarity and changing the type of invertebrate community that can live there.

Stable



Description

Stream banks stable and safe to stand on. May be old erosion scars from major floods now overgrown with vegetation.

Includes Most mature bush streams.

Some erosion

Includes



Description Has some recent erosion scars, but reasonably stable. One side of stream may be stable, while the other erodes.

Very unstable



Description Bank is very unstable, with bare earth eroding into stream. May be difficult/ dangerous to stand on bank.

Includes Poor quality farmland or urban streams.

Many farmland streams.

The invertebrates on these pages are grouped according to the 40 "WIMP" taxa. In some cases the WIMP group shown includes more than one species e.g. there are several species of swimming mayflies but only one spiny gill mayfly. For more information see www.waicare.org.nz

Caddisfly

Grub-like body, some in protective case

Class: Insecta Order: Trichoptera

Spiral-cased caddisfly

(common in high quality streams)

- Small caddis larvae with spiral, snail-like cases
- Case made of fine sand grains
- During pupation case firmly attached to stream bed
- Small size and slow movement make them hard to spot
- Case usually under 3mm across

10

3mm

5

Smooth-cased caddisfly

9

5

(common in high quality streams)

- Caddis larvae with smooth secreted portable cases
- Angle of case opening varies between species
- Larvae crawl around with case
- During pupation case attached to stream bed
- Case length up to 14mm (larger species)

$\nabla \Theta \otimes I - /$




Free-living caddisfly

(common in medium to high quality streams)

- Grub-like larvae with soft abdomen and no portable case
- May or may not have gills under the abdomen
- Pupae may be protected by a stony shelter
- Crawls rather than swims
- Body length up to 15mm (some species)

$(\mathbf{n}, \mathbf{p}) \longleftrightarrow (\mathbf{p}) \longleftrightarrow (\mathbf{p}) \longleftrightarrow (\mathbf{p})$



Stony-cased caddisfly

(common in medium to high quality streams)

- Caddis larvae with portable cases
- Case made of sand grains and small stones
- During pupation case attached to stream bed
- Larvae crawl around with case
- Case length up to 15mm (some species)

$(\mathbf{n},\mathbf{n}) \bigoplus (\mathbf{n}) \bigoplus (\mathbf{n}$

Some invertebrates are


sensitive to pollutants and

habitat degradation, while

tolerant and can be found

in a range of conditions.

other invertebrates are



Key Types of habitats that these invertebrates commonly live in.

Woody-cased caddisfly

(common in medium to high quality streams)

 (\mathcal{G})

н

- Caddis larvae sheltering in stick or plant cases
- Abdomen may have small
- Long stripy legs visible outside the woody case
- Larvae crawl around with case
- Body length up to 20mm



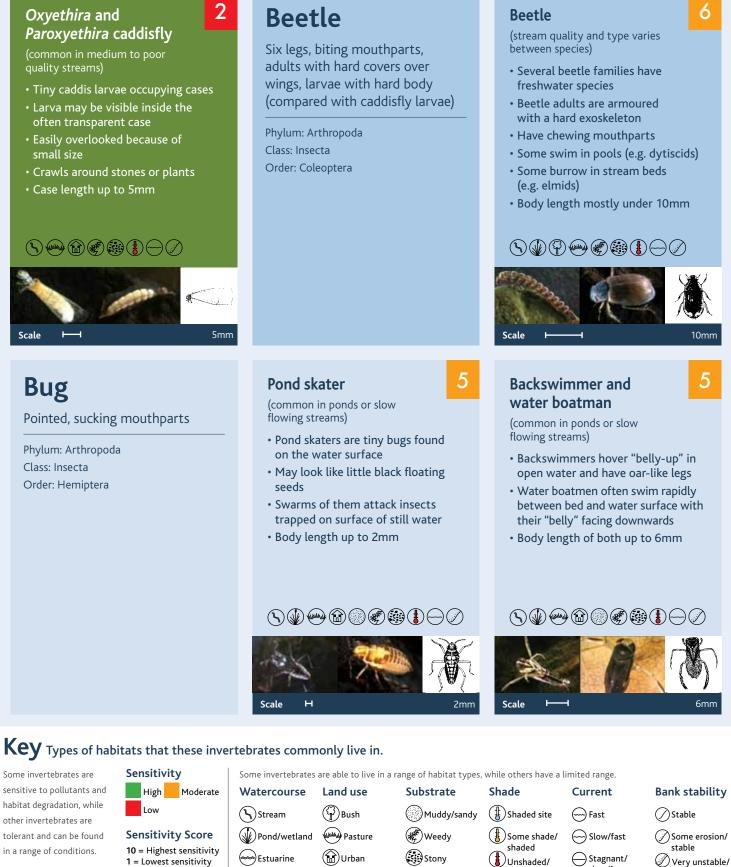


Scale

6

- - tentacle-like gills

The invertebrates on these pages are grouped according to the 40 "WIMP" taxa. In some cases the WIMP group shown includes more than one species e.g. there are several species of swimming mayflies but only one spiny gill mayfly. For more information see www.waicare.org.nz



6

slow/fast

some erosion/

stable

some shade/

shaded

The invertebrates on these pages are grouped according to the 40 "WIMP" taxa. In some cases the WIMP group shown includes more than one species e.g. there are several species of swimming mayflies but only one spiny gill mayfly. For more information see www.waicare.org.nz

Mayfly


Three tails, gills along the sides of the body

Swimming mayfly

• Streamlined, fish-like nymph

- Tail has three feathered filaments
- Leaf-like gills along the body
- Fast swimmers but mostly rest on the stream bed
- Body length up to 20mm

$\langle \nabla \langle \widehat{\varphi} \rangle \otimes \langle \widehat{\varphi} \rangle = //$



Dobsonfly

Leg-like gills along the body

Phylum: Arthropoda Class: Insecta Order: Megaloptera

9

Spiny gill mayfly

(common in high quality streams)

9

- Large, chunky nymph
- Tail has three filaments middle one is very short
- Top of the abdomen has large cactus-like gills
- Often stationary, but also swims with clumsy motion
- Body length up to 18mm

\mathbb{Q}



Flat mayfly

(common in high quality streams)

- Nymph with a flat body shape • Tail has three slender filaments (though can break off)
- Sides of the abdomen have gills
- Usually hugs stream bed but also swims awkwardly
- Body length up to 20mm



Archichauliodes dobsonfly

(common in medium to high quality streams)

- Our largest stream insect
- Abdomen has "leg like" gills
- Prominent powerful jaws hence the common name "toe biter'
- Can crawl quickly around stream bed
- Body length up to 30mm

$(\mathbf{n}, \mathbf{n}) \bigoplus (\mathbf{n}) \bigoplus (\mathbf{n$



Key Types of habitats that these invertebrates commonly live in.

8

Some invertebrates are sensitive to pollutants and habitat degradation, while other invertebrates are tolerant and can be found in a range of conditions.

Sensitivity				
	High		Moderate	
	Low			
Sensitivity Score				

10 = Highest sensitivity 1 = Lowest sensitivity

Watercourse	Land use
Stream	Bush
Pond/wetland	Walkal Pastur
Estuarine	Urban

Watercourse	Land use	Substrate	Shade	Current
Some invertebrates a	re able to live in a	range of habitat types	, while others h	ave a limited range.

Bush AN Pasture

Substrate
Muddy/san
Weedy
Stony

shaded

shaded

Current ndy () Shaded site () Some shade/ Slow/fast ⊖ Stagnant/ Unshaded/ slow/fast some shade/

Bank stability

() Stable Some erosion/ stable () Very unstable/ some erosion/

stable

The invertebrates on these pages are grouped according to the 40 "WIMP" taxa. In some cases the WIMP group shown includes more than one species e.g. there are several species of swimming mayflies but only one spiny gill mayfly. For more information see www.waicare.org.nz

Stonefly

Two tails, most lack gills along the side of the body

Phylum: Arthropoda Class: Insecta Order: Plecoptera

Stenoperla stonefly

(common in high quality streams)

- Large nymph with a green bodyTail has two prominent filaments
- Abdomen has slender gills (unusual in NZ stoneflies)
- Crawls quickly, in or out of water
- Body length up to 30mm

\mathbb{O}



Tail gill stonefly

10

(common in high quality streams)

5

3

- Several species with gill tufts or tubular gills between two tails (cerci)
- Most have a uniform brown body
- No gills along the side of the abdomen
- Crawls along, lifting (rather than dragging) its body
- Body length up to 18mm (some species)

\mathbb{S}



Spotty stonefly

(common in high quality streams)

- Nymphs have pale spots on body and legs, unlike most other tail gill stoneflies
- No gills along the side of the abdomen
- Active crawlers like other stoneflies
- Body length less than 10mm



Flatworm

5


Phylum: Platyhelminthes

Flatworm (common in h

(common in high, medium or low quality streams)

- Very common but often overlooked
- Usually dark coloured and roughly oval
- Moves with a gliding motion, but very flexible
- Body length typically 6mm

ℌ℣⅌℠ℰℰℰℾ℈ℤ



Key Types of habitats that these invertebrates commonly live in.

Some invertebrates are sensitive to pollutants and habitat degradation, while other invertebrates are tolerant and can be found in a range of conditions.

Sensitivity					
	High Moderate				
Low					
Sensitivity Score					
10 = Highest sensitivity					

1 = Lowest sensitivity

Watercourse	Land use
Stream	Bush
Pond/wetland	WANG Pastu
Estuarine	Urban

e	Substrate
	Muddy/
ure	Weedy
n	Stony

 Shade
 Current

 Shaded site

 Some shade/
 shaded
 Unshaded/
 some shade/
 shaded
 Shade

Bank stability

Stable Some erosion/ stable Very unstable/ some erosion/ stable

 Some invertebrates are able to live in a range of habitat types, while others have a limited range

 Watercourse
 Land use
 Substrate
 Shade
 Current

 Stream
 Push
 Muddy/sandy
 Shaded site
 Past

The invertebrates on these pages are grouped according to the 40 "WIMP" taxa. In some cases the WIMP group shown includes more than one species e.g. there are several species of swimming mayflies but only one spiny gill mayfly. For more information see www.waicare.org.nz

Crustacean

Hard exoskeleton, many specialised legs

Phylum: Arthropoda Sub phylum: Crustacea

Crayfish (Koura)

(common in medium to high quality streams)

- Small crayfish (compared to our marine species)
- Pincers are powerful and pointed – beware!
- · Can walk slowly forwards or shoot quickly backwards with a tail flick
- Body length usually less than 150mm

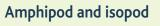
$\langle \nabla \langle \widehat{P} \rangle \rangle = \langle \widehat{P} \rangle = \langle \widehat{P} \rangle \rangle = \langle \widehat{P} \rangle = \langle \widehat{$



Shrimp

(common in lowland, weedy streams)


- · Five pairs of walking legs
- Semi-transparent body
- No large claws or pincers
- · Can walk, hover or flick backwards
- Length up to 30mm



(common in slow flowing streams)

Small crustaceans:

- · Amphipods; appear to be compressed sideways
- Isopods (less common) resemble wood lice (slaters)
- Amphipods and estuarine isopod species are fast swimmers
- Body length usually less than 5mm



Water flea

(common in ponds or slow flowing streams)

Tiny crustaceans:

- Copepods typically commashaped or tear-shaped and may be fast swimmers
- Cladocerans usually more rounded and
- Body length usually only 1-2mm



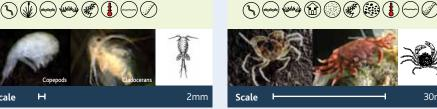
Crab

5

(common in slow flowing, lowland streams)

Freshwater and estuarine species included:

- Freshwater Halicarcinus/Amarinus: rounded body, spindly legs, hides amongst debris
- Estuarine Helice: sturdier with thicker legs, burrows
- Length up to 35mm across (including their 8 legs)





Key Types of habitats that these invertebrates commonly live in.

Some invertebrates are sensitive to pollutants and habitat degradation, while other invertebrates are tolerant and can be found in a range of conditions.

Sensitivity					
	High Moderate				
Low					
Sensitivity Score					

10 = Highest sensitivity 1 = Lowest sensitivity

Watercourse	Land use
Stream	Bush
Pond/wetland	Walky Pasture
Estuarine	Urban

Scale

Some invertebrates	are able to live in a r	ange of habitat types,	while others have a l	imited range.
Watercourse	Land use	Substrate	Shade	Current
Stream	Bush	Muddy/sandy	Shaded site	
Pond/wetland	Walk Pasture	Weedy	Some shade/	Slow/fas
Estuarine	Urban	Stony	Unshaded/ some shade/	Stagnan slow/fas

shaded

Shade	Current
Shaded site	
Some shade/	⊖ Slow/fast
Unshaded/ some shade/	Stagnant/ slow/fast



swims with a jerky motion

3

The invertebrates on these pages are grouped according to the 40 "WIMP" taxa. In some cases the WIMP group shown includes more than one species e.g. there are several species of swimming mayflies but only one spiny gill mayfly. For more information see www.waicare.org.nz

Seed shrimp

(common in ponds or slow flowing streams)

- Small blue-white, brown or green crustaceans that look like seeds or tiny bivalves (two parts to shell)
- Ability to swim is often the reason they are seen
- Tiny legs may be seen protruding between the shells
- Length usually only 1mm



Dragonfly and damselfly

Nymphs with extendable grasping mouthparts

Phylum: Arthropoda Class: Insecta Order: Odonata

Horsehair worm

Long wiry, unsegmented worm

Phylum: Nematomorphs

Dragonfly

spider-like legs

water backwards

stationary

(common in medium to high

quality wetlands and ponds)

Chunky aguatic nymphs with

gin-trap-like mouthparts

Some can propel themselves

Otherwise they are usually

• Body length up to 30mm

forwards by squirting a jet of

• Prey are ambushed using extendable

Horsehair worm

(occasional in medium to high quality streams)

- Long, wire-like brown coloured worms
- · Surface texture is smooth and shiny

6

- Easily overlooked until slow movement is noticed
- Body length up to 200mm

$\mathbb{G} = \mathbb{G} = \mathbb{G}$



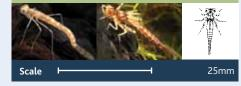
Damselfly

6

(common in medium to high quality streams and wetlands)

- Damselfly nymphs have slender bodies
- Tail has three leaf-like gills at its tip
- Prey are ambushed using extendable gin-trap-like mouthparts
- May wave their abdomen to circulate water past tail gills
- Crawls slowly but usually stationary
- Body length up to 25mm

$(\mathbf{V} \otimes \mathbf{P} \otimes \mathbf{G} \otimes \mathbf{F} \otimes \mathbf{F}) = \mathcal{O}$



Key Types of habitats that these invertebrates commonly live in.

Some invertebrates are sensitive to pollutants and habitat degradation, while other invertebrates are tolerant and can be found in a range of conditions.

Sensitivity					
	High		Moderate		
	Low				

Sensitivity Score 10 = Highest sensitivity 1 = Lowest sensitivity

Some invertebrates	aı
Watercourse	l
Stream	(
Pond/wetland	١
Estuarine	(

Some invertebrate

Scale

es a	re	able	to	live	in	a r	ange	of	hab	vitat	types,	while	others	have	a limite	ed ran	ge.
							-					~ 1			-		

q

Land use P Bush Pasture 💮 Urban

Substrate
Muddy/sandy
Weedy
Stony

30mm

Shade

shaded

shaded

Current () Shaded site () Some shade/ Slow/fast Stagnant/ Unshaded/ slow/fast some shade/

Bank stability () Stable

Some erosion/ stable () Very unstable/ some erosion/

stable

The invertebrates on these pages are grouped according to the 40 "WIMP" taxa. In some cases the WIMP group shown includes more than one species e.g. there are several species of swimming mayflies but only one spiny gill mayfly. For more information see www.waicare.org.nz

Mollusc

Living inside calcified shells - includes snails, limpets and bivalves

Phylum: Mollusca Class: Gastropoda and Bivalvia

Freshwater mussel

(common in medium to high quality streams)

- Dark brown mussels found in sandy bottom streams
- Bivalves (two parts to shell)
- Difficult to see shell as mostly buried in sand
- Shell length up to 120mm length

$(\mathbf{n}, \mathbf{n}) = (\mathbf{n}, \mathbf{n}) = (\mathbf{n}, \mathbf{n})$



Latia limpet

6

(common in medium to high quality streams)

• Limpet/dome shaped snails usually with dark brown shells 6

11mm

3

- Releases a glow-in-the-dark mucus when disturbed
- Movement is slow and hard to detect
- Shell length up to 11mm

$(\mathbf{y}, \mathbf{y}) = (\mathbf{y}, \mathbf{y}) = (\mathbf{y$

Fingernail clam

(common in ponds or slow flowing streams)

- Small bivalves (two parts to shell)
- Shell is rounded and usually white or brown
- Difficult to see movement (and probably won't after capture)

∿♥♥♥♥♥♥

• Shell diameter up to 4mm

Rounded snail

5


(common in high, medium or low quality streams)

Very common group, includes: Potamodvraus:

• Dark, thick-shelled and the most common

Physella:

- More delicate shell and common in polluted sites
- Movement and trails in sample trays are easy to observe
- Shell length less than 10mm in most species



10



Scale

Flat spiral snail

(common in ponds or slow flowing streams)

- Small, easily overlooked snails
- Thin, flat spiral shell is often translucent
- Difficult to spot but often found attached to aquatic plants
- Shell up to 2.5mm across



Key Types of habitats that these invertebrates commonly live in.

Some invertebrates are sensitive to pollutants and habitat degradation, while other invertebrates are tolerant and can be found in a range of conditions.

Scale

Sensitivity							
	High		Moderat				
	Low						
Constitute Coore							

Sensitivity Score 10 = Highest sensitivity 1 = Lowest sensitivity

Watercourse	Land use
Stream	Bush
Pond/wetland	Walkil Pasture
Estuarine	Urban

9	Substrate
(Muddy/sandy
(Weedy
(Stony
	~

Some invertebrates are able to live in a range of habitat types, while others have a limited range.

Shade

shaded

shaded

Current () Shaded site () Some shade/ Slow/fast Stagnant/ Unshaded/ slow/fast some shade/

Bank stability () Stable Some erosion/ stable Very unstable/ some erosion/ stable

The invertebrates on these pages are grouped according to the 40 "WIMP" taxa. In some cases the WIMP group shown includes more than one species e.g. there are several species of swimming mayflies but only one spiny gill mayfly. For more information see www.waicare.org.nz

Worm

(segmented)

Phylum: Annelida Class: Hirudinea and Oligochaeta

Leech

(common in high, medium or low quality streams)

- Extremely flexible flattened or rounded body
- Common species usually pale or light grey
- Posterior end has a suction disc
- Moves with a looping, caterpillar-like motion
- Body length of most species less than 7mm



Spider and mite

Eight legs, body divided into two segments (spider) or only one segment (mite)

Phylum: Arthropoda Class: Arachnida

Dolomedes spider

(common in medium to high quality streams)

- Large semi-aquatic spider
- Abdomen has white stripes on the sides
- Runs on water surface and can dive under
- Leg span commonly 60mm



3

Oligochaete worm

(common in medium or low quality streams)

- Segmented worms that look like miniature garden worms
- Some bright red (especially in low oxygen environments)
- Are very stretchy but also coil into tight, tangled bundles
- Body length mostly under 30mm





Mite

1

(common in ponds or slow flowing streams)

- Tiny spider-like invertebrates with eight legs
- Round bodies not broken into segments
- · Some mites swim using swimming hairs on the legs
- Coloured red/orange or brown
- Diameter usually only 1-2mm

$(\mathbf{N} \otimes \mathbf{P} \otimes$



Key Types of habitats that these invertebrates commonly live in.

Some invertebrates are sensitive to pollutants and habitat degradation, while other invertebrates are tolerant and can be found in a range of conditions.

Sensitivity									
	High		Moderate						
	Low								

Sensitivity Score 10 = Highest sensitivity 1 = Lowest sensitivity

Some invertebrates are able to live in a range of habitat types, while others have a limited range.						
Watercourse	Land use	Substrate	Shade	Current		
Stream	Bush	Muddy/sandy	Shaded site			
Pond/wetland	Walky Pasture	Weedy	Some shade/	Slow/fa		
Estuarine	Urban	Stony	Unshaded/	Stagnar		

	Substrate
	Muddy/sandy
e	Weedy
	Stony

Shade Current () Shaded site () Some shade/ Slow/fast shaded ⊖ Stagnant/ Unshaded/ slow/fast some shade/ shaded

Bank stability () Stable

Some erosion/ stable () Very unstable/ some erosion/ stable

Scale

5

The invertebrates on these pages are grouped according to the 40 "WIMP" taxa. In some cases the WIMP group shown includes more than one species e.g. there are several species of swimming mayflies but only one spiny gill mayfly. For more information see www.waicare.org.nz

True fly

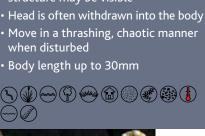
Maggot-like larvae, without legs

Phylum: Arthropoda Class: Insecta Order: Diptera

Cranefly

(common in high, medium or low quality streams)

- Worm-like larvae
- Some have caterpillar-like creeping welts (most don't)
- At the tail end a star-like breathing structure may be visible
- Head is often withdrawn into the body
- Move in a thrashing, chaotic manner when disturbed
- Body length up to 30mm



5

Other maggot-like flies

(common in high, medium or low quality streams)

• Many fly species have maggot-like larvae

3

15mm

2

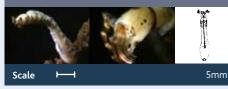
- May have no visible head, some have creeping welts
- Head end of the body is often pointed
- Most show little movement other than maggot-like wriggling
- Body length mostly less than 15mm

 $(\mathbf{n}) (\mathbf{n}) (\mathbf{n})$

Sandflies or blackfly

(common in high, medium or low quality streams)

- Small larvae with swollen abdomen (larger than head)
- Attaches to surfaces with tiny hooks at end of abdomen
- Fan-like feeding structures attached to head
- Body may sway and stretch when abdomen is fixed in place
- Body length up to 5mm

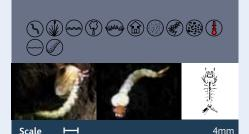


Mosquito

Scale

(common in ponds and slow flowing streams)

- Small swimming larvae
- Breathing tube attached to the tail end
- Segment behind head is wider than the head
- Larvae swim in a wriggling motion
- Pupae swim in a tumbling motion
- Body length usually less than 4mm





slow/fast

)Unshaded/

shaded

some shade/

() Stable Some erosion/ stable () Very unstable/ some erosion/ stable

	-	
Some invertebrates	are able to live in	a range of habitat types, v
Watercourse	Land use	Substrate
Stream	Bush	Muddy/sandy
Φ	\frown	

12

(Pond/wetland (ANA) Pasti 🗪 Estuarine (Urbar

e	Substrate
	() Muddy/
ure	💓 Weedy
n	Stony

3

Midge

Scale

(common in high, medium or low quality streams)

- Small worm-like larvae with small head (distinguishes them from worms)
- Some bright red (especially in low oxygen environments)
- Tail end has tiny prolegs used for attachment
- Some larvae swim using a thrashing motion
- Body length up to 20mm (most less than 10mm)



3


Key Types of habitats that these invertebra ve in.

Some invertebrates are sensitive to pollutants and habitat degradation, while other invertebrates are tolerant and can be found in a range of conditions.

itats that these inv								
Sensitivity								
	High		Moderate					
Low								
Sensitivity Score								

10 = Highest sensitivity 1 = Lowest sensitivity

	ates	comm	only	liv
invertebrates are able to				





30mm

anninna

Identify your invertebrate

There are a number of features that are used to distinguish between types of invertebrates. Take a few moments to look at your invertebrate.

How big is it?

Common invertebrates can range from 120mm e.g. freshwater mussel, to less than 1mm e.g. water flea

Observe how it moves

Does it swim through the water, walk along the surface, crawl around the tray, glide over smooth surfaces?

What does its body look like?

The key features to look at are:

LegsShellAny? How many?Like a snail?TailsA dome-shaAny? How many?Two shells (GillsCaseAny? Where are they (along the abdomen,
between tail filaments)?What is it mAre they beating?Image: Case

Like a snail? A dome-shaped shell, sticking to rocks? Two shells (bivalve), like a mussel or pipi? **Case** What is it made of (wood, stones, sand)? Grub-like (soft) body Does it have legs?

Does it have an obvious head?

Worm-like body Long and skinny? Wiry, like a horsehair? Flattened?

Invertebrate classification

Invertebrates are part of the animal kingdom. This table summarises their biological classification, which is a method used to categorise species of organisms.

Arthropods (jointed legs)	Insects	Ephemeroptera Plecoptera Trichoptera Odonata Megaloptera Hemiptera Coleoptera Diptera	Mayflies Stoneflies Caddisflies Dragonflies and damselflies Dobsonflies Bugs (water boatmen, backswimmers, pondskaters) Beetles True flies (craneflies, midges, mosquitos, sandflies)
	Crustaceans	Malacostraca Ostracoda Copepoda	Crayfish, shrimps, crabs, amphipods, isopods Seed shrimps Water fleas
	Arachnids		Spiders and mites
Molluscs		Gastropoda Bivalvia	Snails, latia limpets Mussels, fingernail clams
Annelids (segmented worms)		Oligochaeta Hirudinea	Worms Leeches
Platyhelminthes			Flatworms
Nematomorphs			Horsehair worms

The type of invertebrates found at a stream can tell us a lot about its health. The Wai Care Invertebrate Monitoring Protocol (WIMP) relates the type of invertebrate communities found back to the habitat these came from.

This helps to give a clearer picture of stream health in any habitat.

Useful links and resources

- · A guide to the freshwater invertebrates of New Zealand www.landcareresearch.co.nz/research/biocons/freshwater
- · Landcare Research Microscope Images (CD)
- Winterbourn, M., Gregson, K., and Dolphin, C. (2006). *Guide to the Aquatic Insects of New Zealand (4th Edition)*. New Zealand: Entomological Society of New Zealand
- www.waicare.org.nz

Field protocols

- · Keep your macroinvertebrate sample in the shade so the bugs don't overheat.
- Always return your macroinvertebrates alive to the site you took them from.
- Rinse out your sample gear between sites, just in case you transfer some unwanted germs!
- Always leave your site in a better condition than when you arrived.

New line drawings supplied by Laurence Clark and others used with permission from Winterbourn et al. Bulletin 14, Entomological Society of New Zealand 2006.

Based on a Wai Care Resource: Prepared by Ruby Jones, Stephen Moore, Andrew Jenks and Chrissy Henley. Second Edition. August 2012





